





PRICED AT

\$721,230

2155 Sq Ft

3 Beds

2.5 Baths

2 Car Garage

∠ 3.0 Story

Bedford A by The Providence Group -END UNIT IN PRIME LOCATION! You're the first to be a part of our newest tree-lined Atley gated community in Downtown Alpharetta offering a pool, neighborhood garden, dog park and the Alpha Loop running right through the community. This new floorplan is just what you need! 3-Story Brick Exterior with 2-car garage and driveway long enough for 2 more cars. Upgraded triple sliding doors from the covered patio bringing in so much sunlight to the Media Room on Terrace Level which can be decorated and used as anything you need. Covered patio can be set up with your favourite decorative plants and rocking chairs with TV set up too! Open concept living on the main floor with 10' ceilings, walk-in pantry, sunroom that has access to the covered deck off the rear. Gas fireplace in the Family Room has shiplap wrapped to the ceiling. 3rd floor features oversized Owner's Suite in the front w/large walk-in closet. Owner's Bath has an shower with rain head fixture, wall mounted and handheld fixtures with double vanity. Two bedrooms in the rear of the home can both access the 2nd deck and enjoy some sunshine! This home has ...

Want to Know More About This Home?

CONTACT OUR NEW HOME NAVIGATOR

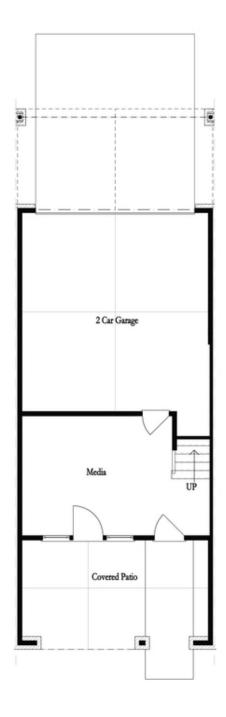
NONE

Call Us @ 470.436.2641









Want to Know More About This Home?

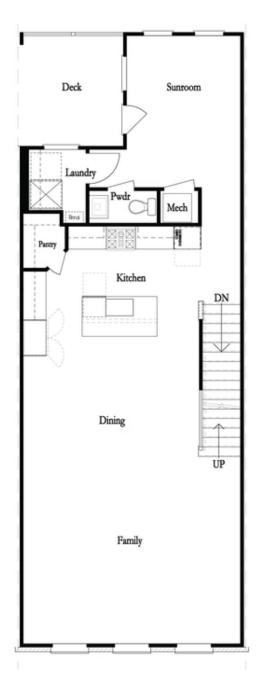
CONTACT OUR NEW HOME NAVIGATOR

NONE









Want to Know More About This Home?

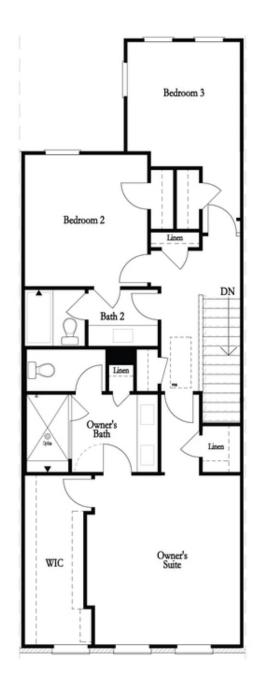
CONTACT OUR NEW HOME NAVIGATOR

NONE









Want to Know More About This Home?


CONTACT OUR NEW HOME NAVIGATOR

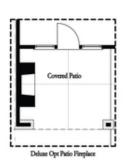
NONE










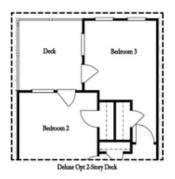






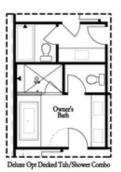












Want to Know More About This Home?

CONTACT OUR NEW HOME NAVIGATOR

NONE

