





ELEVATED

PRICED AT \$941,400	
	2105 Sq Ft
	3 Beds
) L	3.5 Baths
	2 Car Garage
<u>کے</u>	3.0 Story

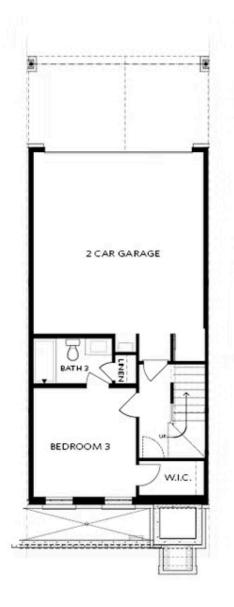
YOUR HOME, YOUR WAY with \$15K! Customize your home buying journey – use it towards upgrades, design touches or adding a washer/dryer and refrigerator. Ends August 31. **END UNIT** Summer of Savings at Byers Park- Alpharetta's newest townhome community by The Providence Group!!! Don't miss out on the Opening Incentives. These units are under construction and will be ready for closings in November/December 2025. The Chamberlain offers an open concept plan where architectural design meets timeless sophistication, featuring 10-foot ceilings and hard surface flooring on the main level, stairs and hallways, 9-foot ceilings on the terrace and 3rd levels. Elevated all brick exteriors with charming brownstone and terrace styles front entrances, creating an exquisite and welcoming feel. The spacious and stunning kitchen layout showcases GE stainless steel appliances with slide-in gas ranges with stainless steel vent hoods, 42" stacked cabinets with upgraded backsplash options, and oversized kitchen islands with upgraded Quartz tops. The spacious dining room/ family room space is ready for you to add a bar area complete with cabinets, floating shelves, and a beverage refrigerator for a perfect space to entertain. The family room features a sleek linear fireplace with mantel space to add floating shelves and a ...

Want to Know More About This Home?









Elevation R

Want to Know More About This Home?









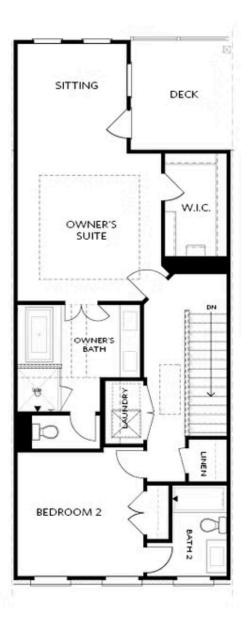
Elevation R

Want to Know More About This Home?









Elevation R

Want to Know More About This Home?



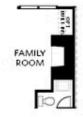






OPT Shower

BASEMENT



OPT Linear Fireplace

OPT Fireplace

SECOND FLOOR



OPT Open Rail





OPT Walk-Through Shower



OPT Freestanding Tub/Shower Combo

Want to Know More About This Home?

