


4310 SIMS PARK OVERLOOK, 50 THE GLENDALE TOWNHOUSE IN SUWANEE TOWNESHIP | SUWANEE, GA



ELEVATED



End Unit You've been waiting on!!! Great location of This Glendale Floor Plan by The Providence Group. Home will have a Large deck for entertaining and Upgraded Separate Tub & Shower in Owner's Bathroom!! Design Package has been selected and included in price, this home will have Linen Package- White Cabinets and White Qaurtz countertops! This townhome is a spacious 3 story design floor plan offers private entry, bedroom with full bath on terrace level. This is a 3bedroom, 3.5 bath home with Your main level been Open Concept with a gourmet kitchen island, quartz countertops overlooking dining, family room leading onto the large deck for entertaining. The Upper level features spacious owner's suite and secondary bedroom and Laundry room located in hallway. The highlight of the Glendale floor plans that all the bedrooms have their own bathrooms. Suwanee Towneship is a gated community and amenity plan has a park, firepit and gazebo. This community is in highly desirable Suwanee and located within Level Creek Elementary & North Gwinnett High & Middle School district. Just a short 1.3mile drive to Suwanee Town Center, access to interstates, shopping and restaurants. Inquire about closing cost contribution incentive with our preferred lender * ...

Want to Know More About This Home?

CONTACT OUR COMMUNITY SALES MANAGER Call Us @ 470.462.9178

Please refer to actual blueprints for an accurate representation of home design. Home design and elevations subject to change without prior notice. Window, door and porch locations may vary by elevation. Subject to error, omission or withdrawal.







4310 SIMS PARK OVERLOOK, 50 THE GLENDALE TOWNHOUSE IN SUWANEE TOWNESHIP | SUWANEE, GA



Want to Know More About This Home?

CONTACT OUR COMMUNITY SALES MANAGER Call Us @ 470.462.9178

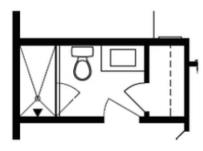
Please refer to actual blueprints for an accurate representation of home design. Home design and elevations subject to change without prior notice. Window, door and porch locations may vary by elevation. Subject to error, omission or withdrawal.



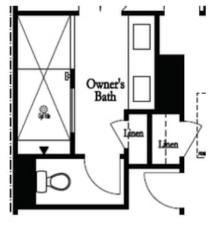


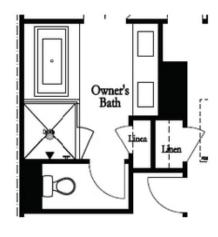


4310 SIMS PARK OVERLOOK, 50 THE GLENDALE TOWNHOUSE IN SUWANEE TOWNESHIP | SUWANEE, GA



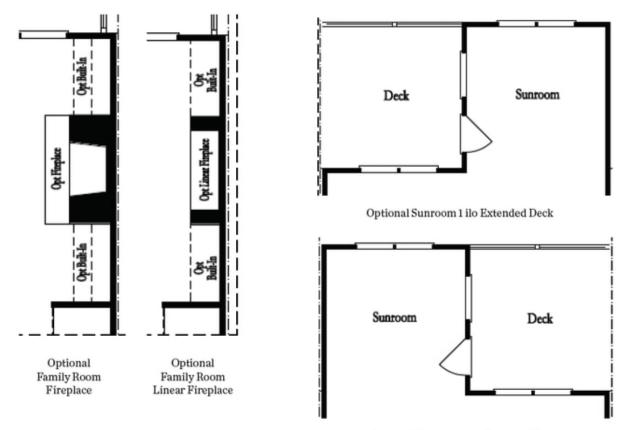
Optional Bath 3 Shower ilo Tub





Optional Owner's Luxury Shower

Optional Owner's Shower & Tub



Optional Sunroom 2 ilo Extended Deck

Want to Know More About This Home?

CONTACT OUR COMMUNITY SALES MANAGER Call Us @ 470.462.9178

Please refer to actual blueprints for an accurate representation of home design. Home design and elevations subject to change without prior notice. Window, door and porch locations may vary by elevation. Subject to error, omission or withdrawal.

