





**ELEVATED** 



Glendale J1 Floor Plan by The Providence Group. This 3 story design floor plan offers bedroom with full bath on terrace level. Your main level is Open Concept with a gourmet kitchen island, quartz countertops overlooking dining, family room, sunroom and deck. The Upper level features spacious owner's suite with an tub and shower, quartz countertops, dual vanities and walk in closet. The laundry room is located in hallway on the upper level along with the secondary bedroom. The highlight of the Glendale floor plan is that all the bedrooms have their own bathrooms. Suwanee Towneship is a gated community and amenity plan has a park, firepit and gazebo. This community is in highly desirable Suwanee and located within Level Creek Elementary & North Gwinnett High & Middle School district. Just a short 1.3mile drive to Suwanee Town Center, access to interstates, shopping and restaurants. This home is to be built-Estimated completion TBD \* Pictures are of a previously built home, Photos are for representation purposes only and are not of the actual property.\*\* You can still choose your design selection package! \*\*

## Want to Know More About This Home?

CONTACT OUR COMMUNITY SALES MANAGER Call Us @ 470.462.9178

Please refer to actual blueprints for an accurate representation of home design. Home design and elevations subject to change without prior notice. Window, door and porch locations may vary by elevation. Subject to error, omission or withdrawal.







## 4335 SIMS PARK OVERLOOK, 46 THE GLENDALE TOWNHOUSE IN SUWANEE TOWNESHIP | SUWANEE, GA



Want to Know More About This Home?

CONTACT OUR COMMUNITY SALES MANAGER Call Us @ 470.462.9178

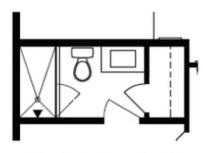
Please refer to actual blueprints for an accurate representation of home design. Home design and elevations subject to change without prior notice. Window, door and porch locations may vary by elevation. Subject to error, omission or withdrawal.



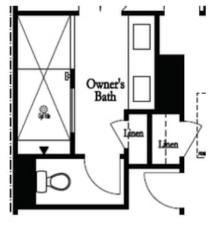


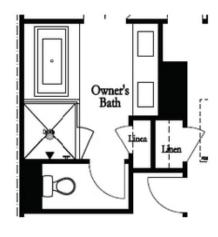


## 4335 SIMS PARK OVERLOOK, 46 THE GLENDALE TOWNHOUSE IN SUWANEE TOWNESHIP | SUWANEE, GA



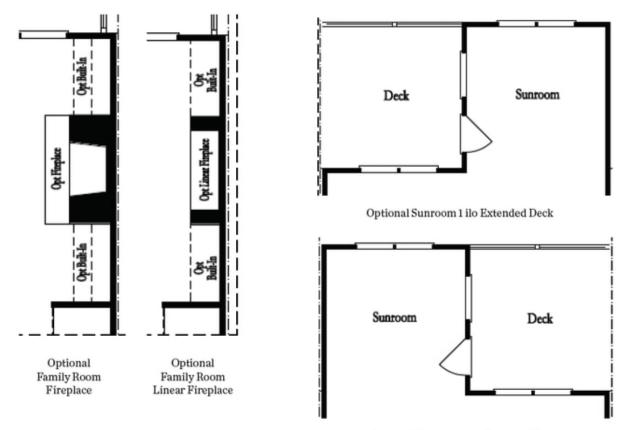
Optional Bath 3 Shower ilo Tub





Optional Owner's Luxury Shower

Optional Owner's Shower & Tub



Optional Sunroom 2 ilo Extended Deck

## Want to Know More About This Home?

CONTACT OUR COMMUNITY SALES MANAGER Call Us @ 470.462.9178

Please refer to actual blueprints for an accurate representation of home design. Home design and elevations subject to change without prior notice. Window, door and porch locations may vary by elevation. Subject to error, omission or withdrawal.

